# Tiong Seng Holdings Limited

Corporate Presentation
Financial PR Investor Conference - 9 Jun 2016



#### Disclaimer

This presentation may contain forward looking statements that involve risks and uncertainties. Actual future performance, outcomes and results may differ materially from those expressed in forward looking statements as a result of a number of risks, uncertainties and assumptions. Representative examples of these factors include (without limitation) general industry and economic conditions, interest rate trends, cost of capital and capital availability, competition from other companies, shifts in customer demands, customers and partners, changes in operating expenses, including employee wages, benefits and training, governmental and public policy changes and the continued availability of financing in the amounts and the terms necessary to support future business. You are cautioned not to place undue reliance on these presentation and the information contain therein, which are based on current view of management on future events.

Without prejudice to or derogating from the generality of the foregoing, no representation or assurance is given by Tiong Seng Holdings Limited (Tiong Seng) that this presentation contain all information that an investor may require. To the extent permitted by applicable law, Tiong Seng or its related persons (and their respective directors, associates, connected persons and/or employees) shall not be liable in any manner whatsoever for any consequences (including but not limited to any direct, indirect or consequential losses, loss of profits and damages) arising from the reliance or use of the information contain in this presentation.

Investors are advised to make their own independent evaluation from this presentation, consider their own individual investment objectives, financial situation and particular needs and consult their own professional and financial advisers as the legal, business, financial, tax and other aspects as investors may regard as relevant.





# **Contents**

- 1. Corporate Profile
- 2. Building blocks of excellence
- 3. Our projects
- 4. Financial Highlights
- 5. Looking Ahead

## **Corporate Profile**

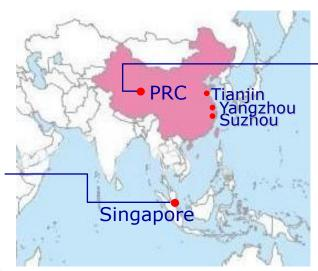
Listed on the SGX-Mainboard since April 2010, Tiong Seng Holdings is one of the leading building construction and civil engineering contractors in Singapore and a real estate developer in the People's Republic of China (China).

#### **CORE BUSINESS: BUILDING CONSTRUCTION & CIVIL ENGINEERING**

Over 57 years of experience with a strong track record in Singapore's construction industry, as main contractor for a wide range of projects for private and public sectors

Accorded highest A1 grading from BCA for both general building & civil engineering projects

A recognised leader in construction technologies & capabilities



**PLUS:** PROPERTY DEVELOPMENT

- A niche player in the second and third tier cities in PRC
- Specialist in residential, commercial and mixed use projects





#### CONSTRUCTION & CIVIL ENGINEERING



#### Building Construction

- Residential
- Commercial / hotel
- Institutional

#### CIVIL ENGINEERING

- MRT
- Tunnels
- Bridges

#### **BUILDING MATERIALS**

PRE-CAST & PBU

**GREEN TECH** 



STRUCTURAL STEEL



#### **PROPERTY**



- Commercial
- Residential
- Mixed development







# **Contents**

- 1. Corporate Profile
- 2. Building blocks of excellence
- 3. Our projects
- 4. Financial Highlights
- 5. Looking Ahead

# Our Capabilities and Approach

# Technology & Process Focused to drive Productivity



PRECAST CONSTRUCTION TECHNOLOGY

- Singapore's first precast automation hub for precast production, formwork assembly, training and research; reduces manpower needs by 70%
- Two other pre-fab hubs in Malaysia and Myanmar
- Joint venture with Geostr Corporation & MISP for the manufacture and supply of precast tunnel segments



DESIGN FOR MANUFACTURING AND ASSEMBLY (DFMA)

- Identifies, quantifies and reduces waste or inefficiencies in product design for ease of manufacture and assembly
- Optimisation of manufacturing processes to lower costs and production time without compromising on quality



PREFABRICATED PREFINISHED VOLUMETRIC CONSTRUCTION (PPVC)

- Supports DfMA through offsite construction and assembly of complete volumetric units in an accredited facility
- Improves productivity by up to 50% through labour and time savings
- Received In-Principle
   Approval from BCA for our
   own Pre-fabricated Prefinished Volumetric
   Construction (PPVC) facility



PREFABRICATED
BATHROOM UNITS (PBU)

- Constructed off-site for installation on-site
- Introduction of second generation of PBUs which utilises high performance ductile concrete



### Our Capabilities and Approach

# Technology & Process Focused to drive Productivity



**ADVANCED FORMWORK SYSTEMS** 

- Over \$60 mil invested in advanced formwork systems over past years
- More cost efficient & quicker setup vs. conventional timber
- Formwork delivers better finishing quality, increases productivity, and improves structural stability
- MOU with PERI Asia (Private) Limited to develop, market and provide advanced formwork related training



**BUILDING INFORMATION** MODELING (BIM)

Software to integrate

3D, 4D and 5D

Time and cost

achieve greater

effectiveness

efficiency and cost

East Asia (Private)

Advanced Building

(BIM) Competency

Centre

MOU with Tekla South-

Limited to establish an


Information Modelling

structures before

actual construction

calculations factored

into work processes to



VIRTUAL DESIGN CONSTRUCTION (VDC)

- Combines BIM and advanced management techniques on an integrated platform
- Allows users to design beyond physical constraints, anticipate problems and facilitates seamless collaboration along the construction value chain



PLANT & EQUIPMENT

- Provision of logistics support to projects
- Continuous supply, maintenance and operation of cranes, excavators, pumps etc.
- Acquisition of latest machinery for projects



COBIAX & GREEN **TECHNOLOGY** 


- · Reduces volume of concrete slabs used by 30%
- Reduces weight of building structure by 15%,
- Increases construction productivity & reduces emission of CO<sub>2</sub>



## **Accolades won over the years**

Safety & Quality:















**Environment:** 











**Excellence:** 











FIABCI Prix D'Excellence











# **Contents**

- 1. Corporate Profile
- 2. Building blocks of excellence
- 3. Our projects
- 4. Financial Highlights
- 5. Looking Ahead





COMPLETED PROJECTS



**ONGOING PROJECTS** 

#### Completed projects

#### MAJOR PROJECTS COMPLETED IN 2015



Waterway Terraces I & II at Punggol

Client: Housing & Development Board Approx Contract Value: S\$339.0 mil



The Luxurie

Client: Keppel Land Realty

Approx Contract Value: S\$151.0 mil



The Archipelago

Client: United Venture Development

Approx Contract Value: S\$189.5 mil



**The Equinix** 

Client: Mapletree Industrial Trust

Approx Contract Value: S\$42.7 mil



Mediacorp at Mediapolis @ One North

Client: Mediacorp Pte Ltd

(JV with Kajima 20:80 (TS: 20))

Approx Contract Value: S\$413.0 mil



### Other Notable Completed projects



**ParkRoyal on Pickering** 

Client: Hotel Plaza Property (A company under UOL)

Approx Contract Value: S\$128.9 mil

Singapore's first hotel-in-a-garden concept with energy-saving elements incorporated throughout the building



#### **Integrated Resorts**

Client: Resorts World Sentosa Approx Contract Value: S\$1.1 bil

(JV with Kajima: TS 40:60 Kajima)

Construction of basement and main

building works



**SIM Campus** 

Client: Singapore Institute of Management

Approx Contract Value: S\$137mil

To build the second phase of Singapore Institute of Management (SIM) HQ's campus extension.



#### **Kent Vale NUS Staff Housing**

Client: National University of

Singapore

Approx Contract Value: S\$149.7 mil



#### The Glyndebourne

Client: Millennium & Copthorne Hotels

(A company under CDL)

Approx Contract Value: S\$104.0 mil

Condominium housing development comprising 8 blocks of 5-storey flats with

attic rooms



#### **NTUC Fairprice Warehouse & Office**

Client: NTUC Fairprice Cooperative Pte Ltd

Approx Contract Value: \$\$229 Mill

Erection of a 16-Storey Single-User Warehouse Development Comprising of a 9-Storey Warehouse







**COMPLETED PROJECTS** 



**ONGOING PROJECTS** 

#### Ongoing projects

**S\$420.1 million** worth of projects were won in FY2015, resulting in an order book of **S\$1.1 billion as at 31 March 2016**, extending to 2020

#### RESIDENTIAL



Woodlands C29 & C30 Client: Housing Development Board Approx Contract Value: S\$204.5 mil



HAUS@Serangoon Garden Client: City Developments Limited Approx Contract Value: \$\$93mil



The Panorama
Client: Wheelock Properties
Approx Contract Value: S\$210 mil



Executive Condominium at Choa Chu Kang Grove Client: MCL Land Pte Ltd Approx Contract Value: S\$276.0 mil



Eco Sanctuary
Client: SP Setia International
Approx Contract Value: S\$135.4mil



The Springside Client: Kallang Development Pte Ltd Approx Contract Value: S\$88.0mil



#### Ongoing projects

#### CIVIL ENGINEERING

#### **INDUSTRIAL**



Contract T220 – Great World Station Client: Land Transport Authority Approx Contract Value: S\$316.0 mil



Stamford Diversion Canal Contract 2 Client: Public Utilities Board Approx Contract Value: S\$107.7 mil



One HP Client: Mapletree Industrial Trust Approx Contract Value: S\$132.4 mil



Ulu Pandan Bus Depot Client: Land Transport Authority Approx Contract Value: S\$69.9 mil



JTC Space @ Tuas Client: JTC Corporation Approx Contract Value: \$\$277.3 mil



Sungei Seletar Bus Depot Client: Land Transport Authority Approx Contract Value: S\$72.9 mil







COMPLETED PROPERTIES



**ONGOING PROPERTIES** 

### Our real estate development projects (China)

#### Completed projects



#### **Tianmen Jinwan Building, Tianjin**

28 storey high residential with 4 storey commercial development

Commercial - GFA: 15,023 sqm Residential - GFA:51,067 sqm



#### **Huisheng Garden, Suzhou**

Commercial - GFA: 12,000 sqm Residential - GFA: 26,000 sqm



#### Wenchang Broadway, Yangzhou

One of the first open-air shopping streets in Yangzhou

GFA: 29,191 sqm

for handover anytime

Retail: 15,000 sqm (saleable area and a remaining lease period of 27 years)



# Shen Yang Commercial Building, Suzhou

Commercial Building - GFA: 10,471 sqm



# **Sunny International Project, Cangzhou**

Mixed: Residential 131,900 sqm and Commercial 18,000 sqm Almost fully sold and remaining units ready



#### **Eco-City, Tianjin**

Residential: 101,200 sqm







COMPLETED PROPERTIES



**ONGOING PROPERTIES** 

# Our real estate development projects (China & Singapore)

#### Ongoing projects



#### The Equinox, Tianjin

Residential comprising landed and low rise properties: 162,000 sqm

7 phases of development with the expected completion of the different phases ranging from 2014 to 2019



# **Tranquility Residences. Xushuguan Development Zone, Suzhou**

Residential comprising terrace houses and apartments: 87,220 sqm

Phase 1 was completed and handed over to purchasers in January 2016

Phase 2 is expected to be completed and hand over in 3Q2017



Zizhulin, Tianjin

Commercial: 12,000 sqm

Planning currently in progress



16 Balmoral Road, Goodwood Grand

Residential: 57,005 sqft

Construction commenced in 2014

Full completion by December 2017



# **Contents**

- 1. Corporate Profile
- 2. Building blocks of excellence
- 3. Our projects
- 4. Financial Highlights
- 5. Looking Ahead

# Financial Highlights - Overview

Income Statement	Unaudited	Audited			
	1QFY2016	FY2015	FY2014	FY2013	
Revenue (SGD m)	247.2	563.8	668.8	654.9	
Gross Profit (SGD m)	17.8	64.2	49.2	51.6	
Other Income (SGD m)	1.6	10.5	5.2	16.0	
Operating & Net Finance Expenses (SGD m)	14.1	48.9*	42.8*	47.2	
Operating profit/(loss) before JV, associate & tax (SGD m)	5.3	26.5	(23.0)	20.4	
Net profit after JV & taxes (SGD m)	3.6	14.7	(29.6)	8.9	
Net profit/(loss) attributable to shareholders (SGD m)	3.7	10.2	(15.3)#	9.3	
Earnings Per Share (cents)	0.823	2.23 <sup>2</sup>	(3.32) <sup>2</sup>	2.381	

<sup>\*</sup>Excludes (reversal)/recognition of allowance for diminution in value of development properties

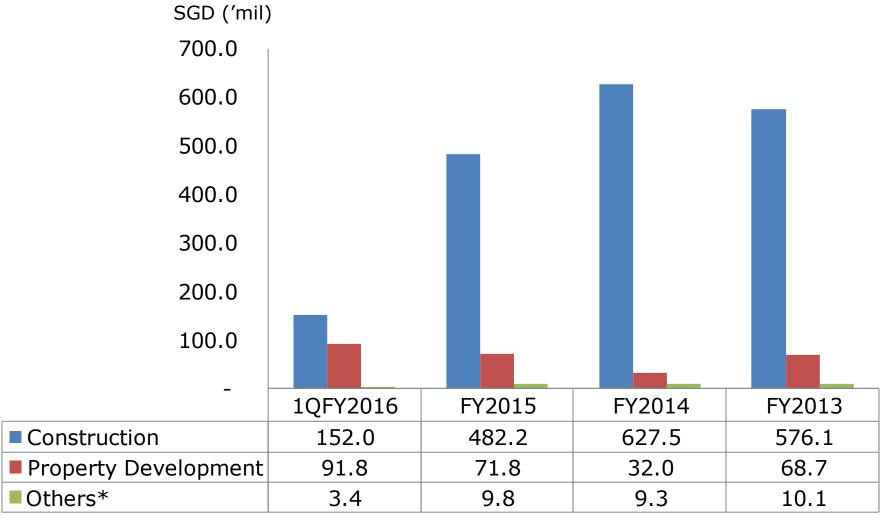
#Includes \$\$34.6 million allowance for diminution in value for property development less \$\$11.8 million shared by minority shareholders <sup>1</sup>EPS has been recalculated to take into account the effect of 2 to 1 share consolidation completed in 2015 (originally based on a weighted average number of ordinary shares outstanding of 783,401,988 as at 31 Dec 2013)

<sup>&</sup>lt;sup>2</sup>Based on weighted average number of shares outstanding after share consolidation and excluding treasury shares of 459,476,562 (2014: 459,623,849) shares

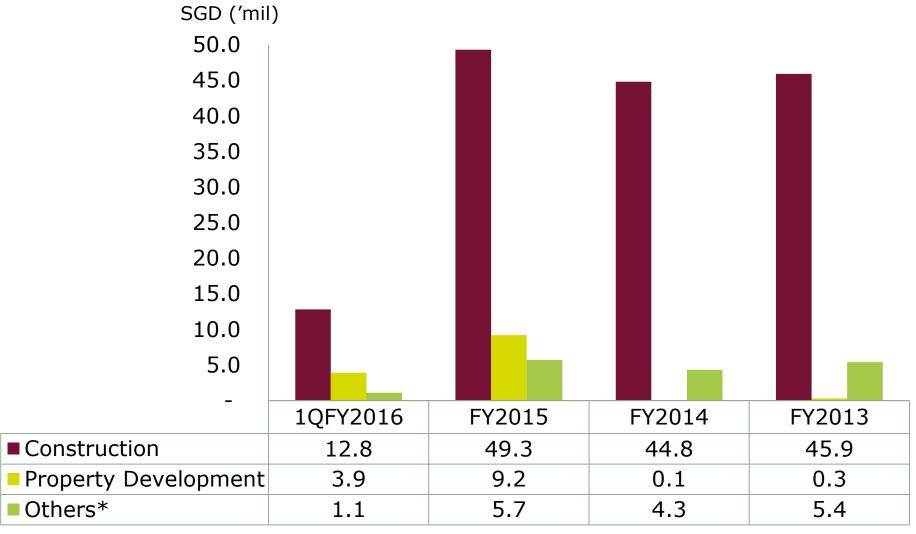




# Segmental Comparison - Revenue (SGD m)

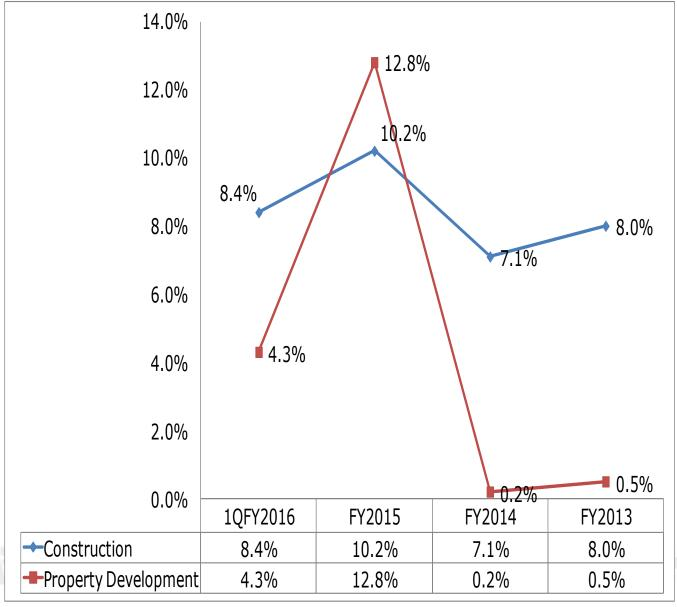


# Segmental Comparison – Gross Profit (SGD m)





# Segmental Comparison – Gross Profit Margin (SGD m)

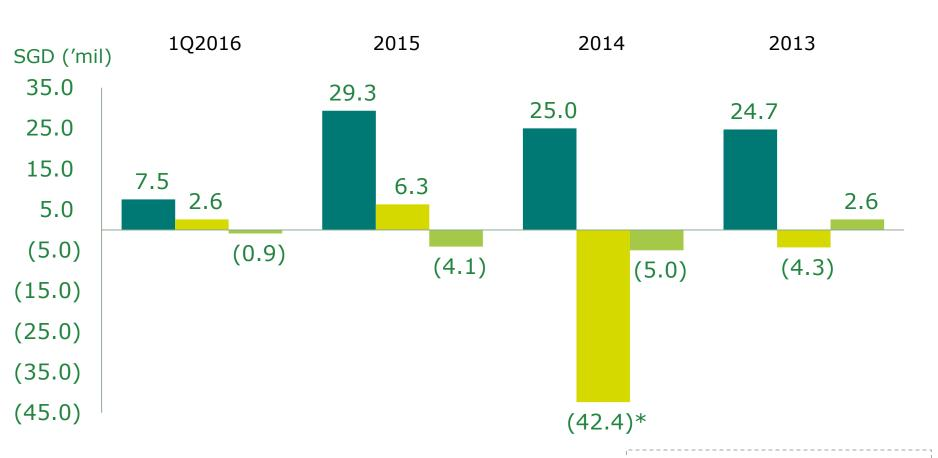


- a)Gross profit in construction segment decreased yoy in 1QFY2016 due to project mix
- b)Gross profit in property development segment in 1QFY2016 jumped yoy following the recognition of phase I of Tranquility project and phase II and III of Sunny International Project





# Segmental Profit/(Loss) from Operating Activities (SGD m)

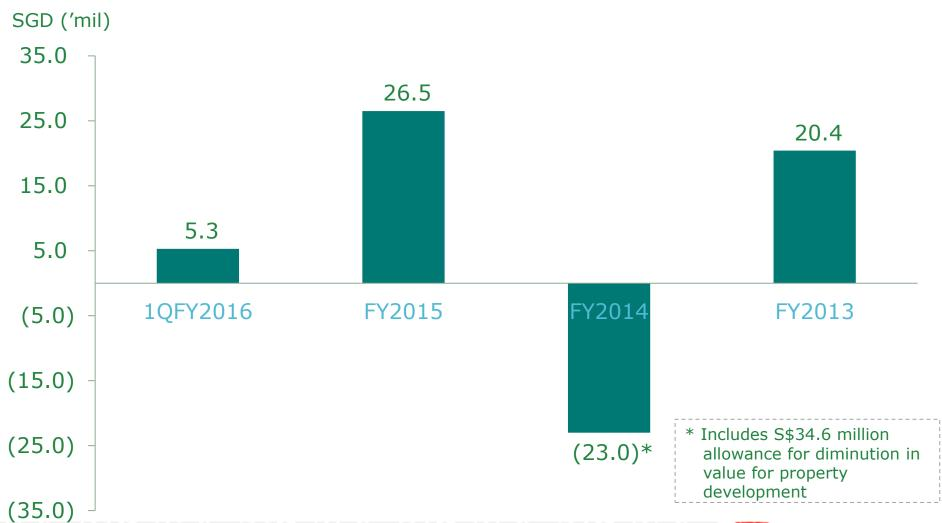


■ Construction ■ Property Development ■ Others^

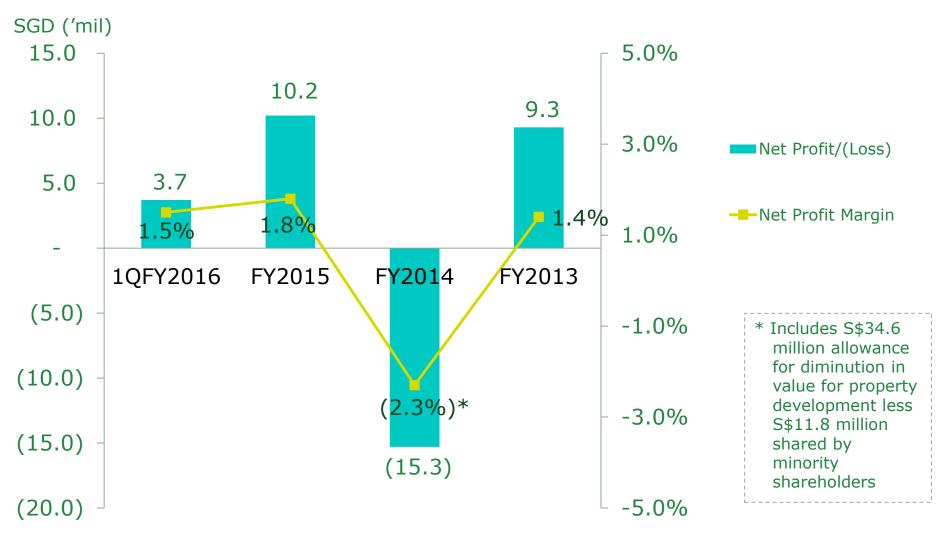
<sup>\*</sup> Includes S\$34.6 million allowance for diminution in value for property development



# Net profit/(Loss) from Operating Activities before JV, Associate & Tax (SGD m)



# Net profit/(loss) Attributable to Shareholders (SGD m)



## Key Balance Sheet Items

Balance Sheet	As at 31 Mar 2016	As at 31 Dec 2015	As at 31 Dec 2014	As at 31 Dec 2013
Total Assets (SGD m)	892.6	1,026.2	992.7	949.6
Gearing Level	0.71	0.93	1.00	0.81
NAV per share (SGD cents)	55.494	56.75 <sup>3</sup>	54.67 <sup>2</sup>	69.10¹
Cash & Cash Equivalents (SGD m)	71.8	93.2	95.0	79.8

<sup>&</sup>lt;sup>1</sup> Recalculated to take into account the effect of 2 to 1 share consolidation completed in 2015 (766,039,750 shares before share consolidation)

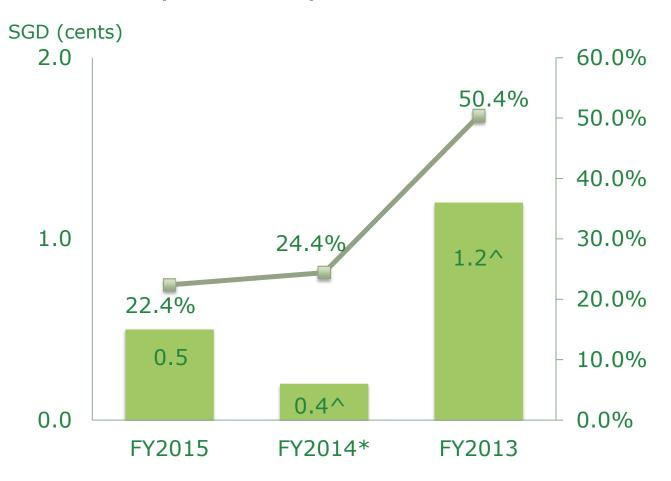


<sup>&</sup>lt;sup>2</sup> 459,623,849 (919,247,700 before share consolidation) shares as at 31 December 2014

<sup>&</sup>lt;sup>3</sup> 458,535,349 shares as at 31 December 2015, excluding 1,088,500 treasury shares

<sup>4 456,655,449</sup> shares as at 31 March 2016, excluding 2,968,400 treasury shares

## Dividend (SGD cents)



Consistent
payment of
dividend, with a
payout ratio in
excess of 20% to
reward
shareholders

<sup>\*</sup> Excludes the effect of S\$34.6 million allowance for diminution in value for property development



<sup>^</sup> Recalculated to take into account the effect of 2 to 1 share consolidation completed in 2015



# **Contents**

- 1. Corporate Profile
- 2. Building blocks of excellence
- 3. Our projects
- 4. Financial Highlights
- 5. Looking Ahead

### Looking Ahead - Growth Prospects at a Glance

# Construction

- BCA expects total construction activity in 2016 to fall within the range of \$\$27 to \$\$34 billion, with public sector contributing 65%
- Continued focus on the public sector including civil engineering and infrastructure projects to tap on steady demand

#### Technology

- Increased government legislation for more labour saving technologies such as PPVC, PBU and BIM
- \$\\$335 million in funds from 2010-2015 committed by the BCA under its Construction Productivity and Capability Fund for new building and productivity improvement methodologies
- As a forerunner in construction technology, Tiong Seng is positioned favourably to benefit from regulatory and industry changes

**Property** Development • Favourable regulations and policies provide stimulus to housing demand within the Tier-2 and 3 cities



## Our Property Development Business

# **Updates and Outlook**

#### UPDATE: As at 31 March 2016:

- · Equinox:
  - 234 units launched, 65% sold
  - Phase 3- expected to be completed and handover in 2Q2016
  - Phase 4 commenced construction, expected completion in mid 2018
- Tranquility Residences:
  - 554 units launched, 78% sold
  - Phase 1 completed and handover in 1Q2016
  - Phase 2 expected to be completed and handover in 3Q2017
- Sunny International:
  - 1,457 units launched, 98% sold
  - All phases completed construction and ready to handover anytime
- As at 31 March 2016, approximately S\$99.9 million of gross development value from 63 units (16,643 sqm) of Equinox and 99 units (21,656 sqm) of Tranquility Residences were sold but yet to be recognised in accordance to Tiong Seng's revenue recognition policy

#### **OUTLOOK:**

- Favourable macroeconomic factors:
  - Lowering of the minimum required mortgage down payment for first- and second-home purchases in February 2016
  - Applied in all cities, except some of the 1<sup>st</sup> tier cities like Beijing, Shanghai, Shenzhen and Guangzhou
  - Lowering of benchmark <u>interest rates</u> six times since 2014
  - Relaxation of <u>Home Purchase Restrictions</u> (HPR) across China since 2014
- Expected to stimulate housing market growth, particularly in the Tier-2 and 3 cities:
  - Prices of new homes in 100 cities in April rose
    9% year-on-year





2. China cuts rates again as growth engine stalls, Reuter, 23 October 2015

3. China growth hopes reduce urgency of more stimulus steps, policy advisers say, Channel NewsAsia, 18 April 2016

4. China home prices grow faster in April despite tightening in big cities, Reuters, 2 May 2016



